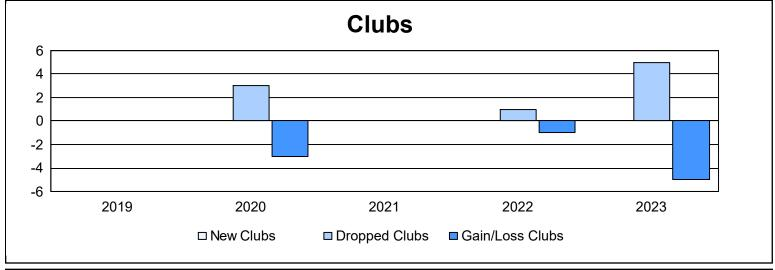
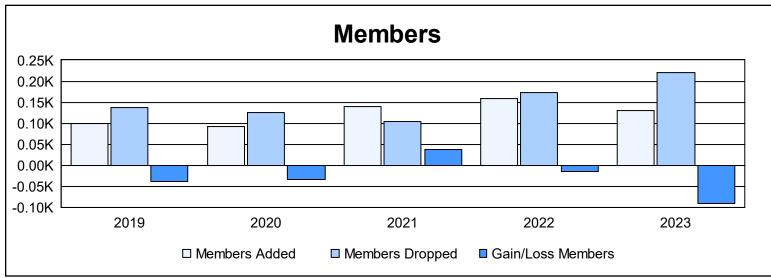
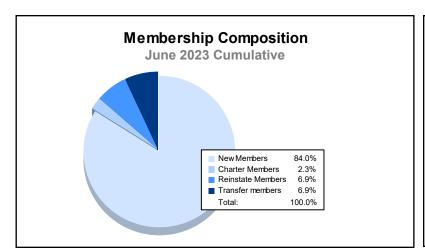
District 11 A2

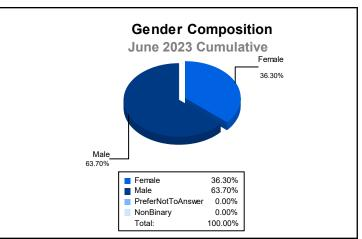
As of June 2023 Cumulative

Year	New Clubs	Dropped Clubs	Gain/ Loss Clubs	New Members	Charter Members	Reinstate Members	Transfer Members	Total Member Added	Total Members Dropped	Gain/ Loss Members
2018-2019	0	0	0	84	2	13	1	100	138	-38
2019-2020	0	3	-3	79	1	8	4	92	125	-33
2020-2021	0	0	0	130	1	4	5	140	103	37
2021-2022	0	1	-1	143	0	10	5	158	172	-14
2022-2023	0	5	-5	110	3	9	9	131	221	-90
Average	0	2	-2	109	1	9	5	124	152	-28









MBR0065 Page 2 of 2 10/6/2023 2:51:26PM